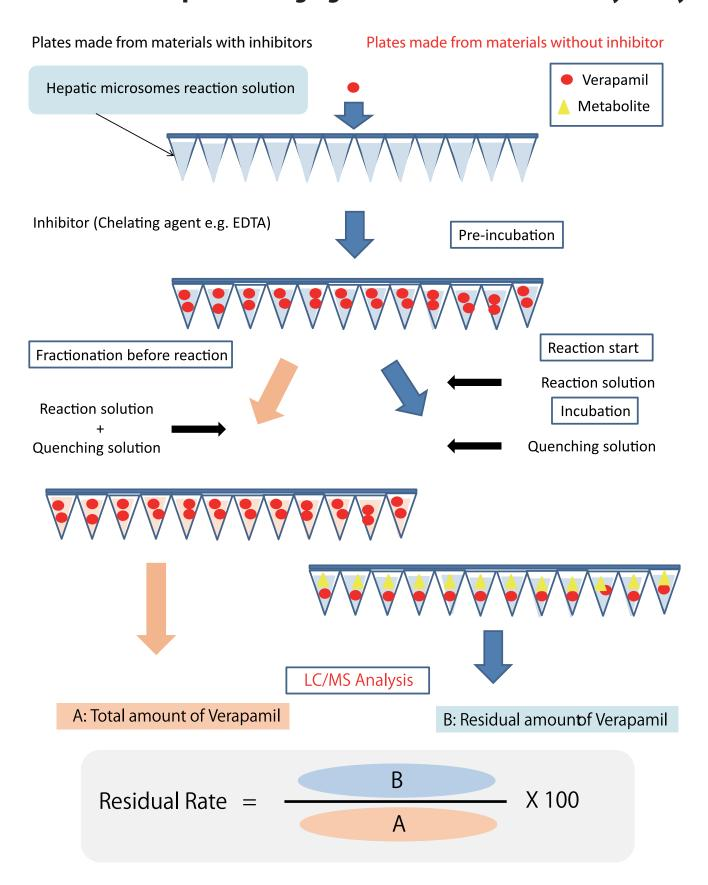
Tube Plate 600 Evidence Sheet —The effect of a plasticizing agent on metabolic stability assay—





Schematic drawing of an assay plate

| | 1 | 2 | 3 | 4 | 5 | 6 | 7 | 8 | 9 | 10 | 11 | 12 |
|---|---|------------------------|---|---|---|---|---|---|---|----|----|----|
| Α | | | | | | | | | | | | |
| В | | | | | | | | | | | | |
| С | | Г | | | | | | | | | | |
| D | | Well position of assay | | | | | | | | | | |
| Ε | | | | | | | | | | | | |
| F | | | | | | | | | | | | |
| G | | | | | | | | | | | | |
| Н | | | | | | | | | | | | |



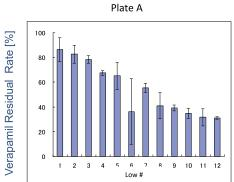
Plates made from materials with inhibitor

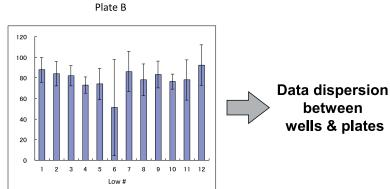
Plates made from materials without inhibitor Results!



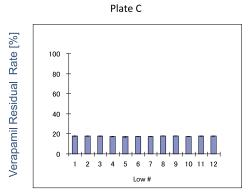
[Result]

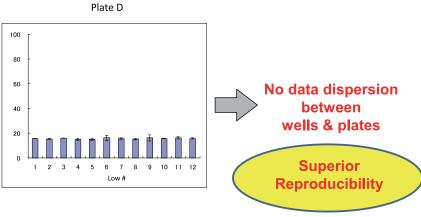
Plates made from materials with inhibitor





Plates made from materials without inhibitor





between